A MULTI-ORDER SYNCHRO-SQUEEZING TRANSFORM APPROACH FOR INSTANTANEOUS ANGULAR SPEED ESTIMATION

10/11/2023

Fadi KARKAFI (Safran, INSA), Jérôme ANTONI (INSA), Mohammed El Badaoui (Safran), Quentin LECLERE (INSA)

Marie Skłodowska-Curie Project, MOIRA – H2020







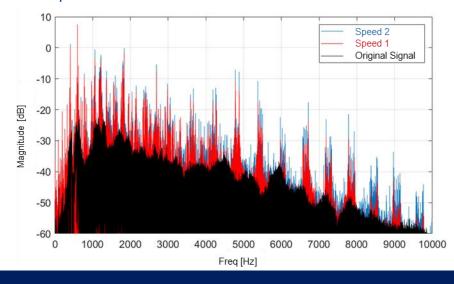
Introduction

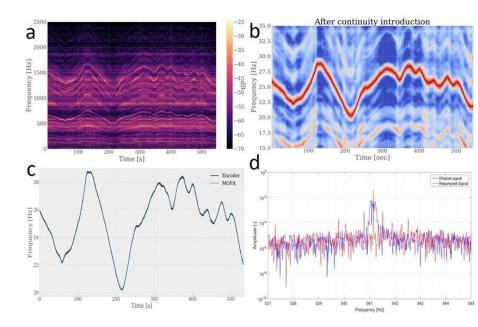
- In the context of condition monitoring, faults are mostly represented by its frequencies characteristics with respect to the reference shaft speed
- In non stationary conditions, estimating the Instantaneous Angular Speed (IAS) of rotating machines with high precision is mandatory.
- While direct speed measurement via angle encoders offers accuracy, cost-effective vibration sensors provide an alternative, especially when standard encoders are impractical.
- Yet, utilizing vibration signals for IAS estimation presents challenges like low signal-to-noise ratios (SNR), harmonic interference, fading harmonics, and colored noise.
- How can we extract information from Time-Frequency Representations (TFR)? Is it sufficient to focus on one frequency band of the reference shaft? If not which harmonics should we choose? What if the noise distribution polluting the signal is unknown?



Importance of better speed estimation

- · Better speed estimation reduces the energy leakage
- The capacity of correctly estimating the high fluctuation of the speed will manifest high frequency spectrum components





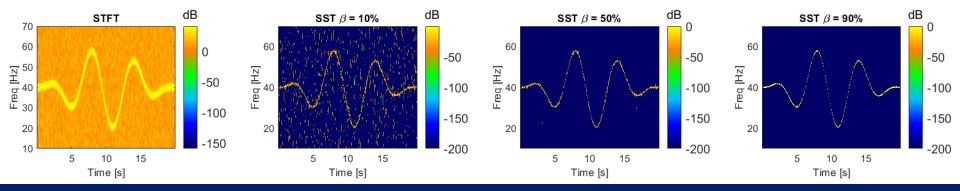


Short Time Fourier Transform (STFT) & Synchro-squeezing Transform (SST)

• STFT:
$$S_x^g(t,f) = \int_{\mathbb{R}} x(\tau)g(\tau-t)e^{-2\pi i f(\tau-t)}d\tau$$

• SST:
$$\tilde{T}_x^{\gamma}(t,f) = \int_{|S_x^g(t,f)| > \gamma} S_x^g(t,f) \delta(f - \widehat{\omega}_x(t,f)) df$$

• Threshold: $\gamma(\tau) = \beta \times \sup_{f \in [\Omega_{min} \ \Omega_{max}]} |S_{\chi}^{g}(\tau, f)|$

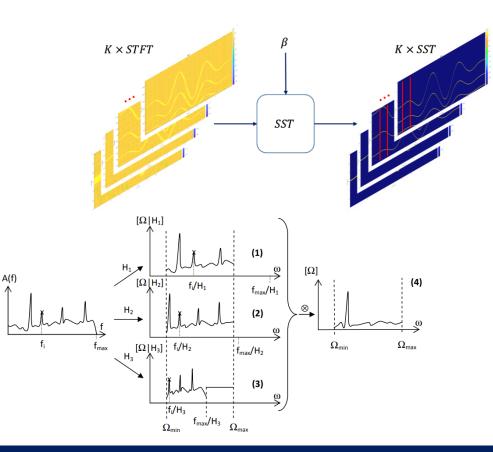


UNIVERSITÉ

DES SCIENCES APPLIDUÉES SAFRAN

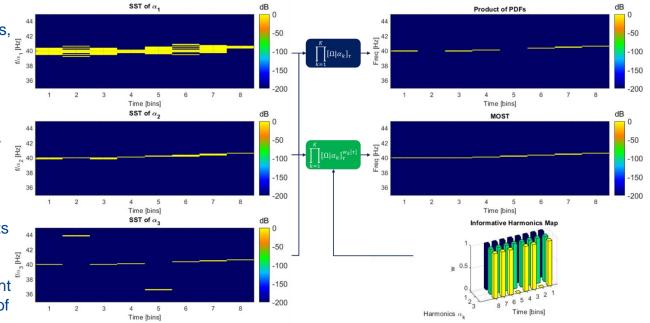
Multi Probability Density Functions

- Multi Order Probabilistic Approach (MOPA) based on multi PDFs to extract further information
- When the synchro-squeezed representation of a signal exhibits high amplitude at a specific frequency *f*, it implies a higher probability that the shaft frequency is equal to $\frac{f}{\alpha_k}$
- The 'most likely' trend will be the result of stacking multiple PDFs of the considered orders (from the kinematics)
- At a certain time bin τ, if the newly harmonic considered is noisy, the result is hindered instead of extracting information



Methodology

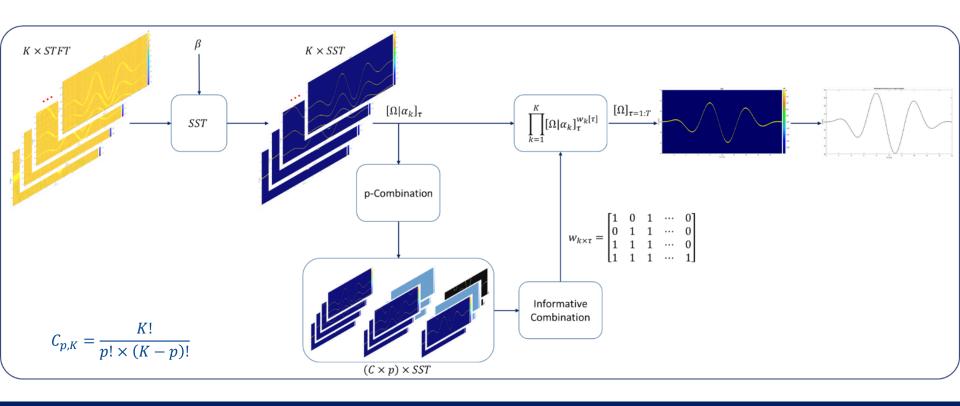
- Thanks to the normalized threshold, as the PDF multiplication progresses, the interaction between informative and noisy harmonics becomes manifest
- The evaluation of informativeness is defined by the sum of the resulted product
- This allows to allocate binary weights for each considered harmonic such that the Informative Harmonics Map shows which harmonics hold relevant information from each combination of harmonics



INIVERSIT

SAFRAN

Multi Order Synchro-squeezing Transform (MOST)



INSTITUT NATIONAL DES SCIENCES APPLIQUÉES

SAFRAN

Results – Simulation

• Simulated Signal Model :

 $x[n] = \sum_{k=1}^{K} A_k[n] \sin(\alpha_k \times \theta[n] + \phi_k[n]) + \nu[n]$ $\nu \sim \mathcal{N}(0, \sigma_{\nu_k}^2) \& \phi_k \sim \mathcal{N}(0, \sigma_{\phi_k}^2)$

- First Harmonic noisier than the other three
- · Last three harmonics interfere between each other
- · Comparing methods : PD, 4-SST, MOPA, MOST

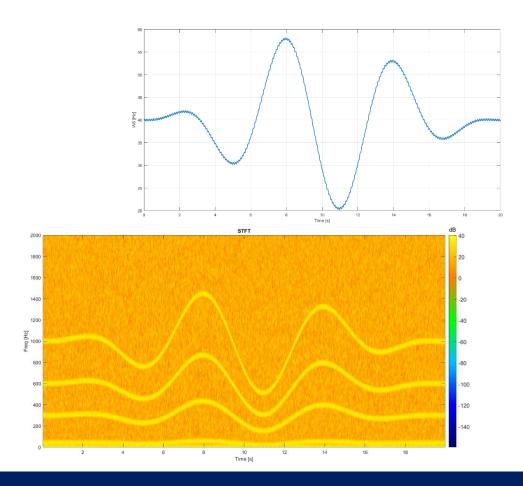
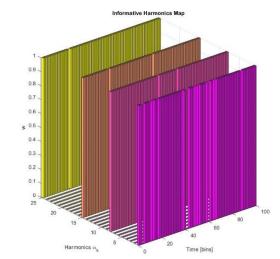


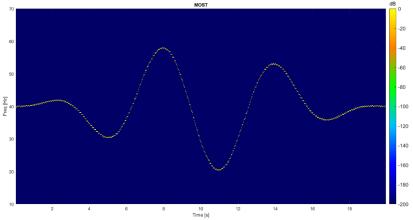




Table 1: Input Parameters for Different Methods									
Method Name	PD	$4\text{-}\mathbf{SST}$	MOPA	MOST					
	$\omega_{init} = 40Hz$	$\omega_{min} = 10Hz$	$\omega_{min} = 10Hz$	$\omega_{min} = 10Hz$					
	Bw = 5Hz	$\omega_{max} = 70 Hz$	$\omega_{max} = 70 Hz$	$\omega_{max} = 70Hz$					
	$N_w = 400$	$lpha_{k}$	$lpha_k$	$lpha_k$					
Parameters		$N_w = 400$	$N_w = 400$	$N_w = 400$					
		$N_{overlap} = 80\%$	$N_{overlap} = 80\%$	$N_{overlap} = 80\%$					
		$N_{FFT} = 8000$	$N_{FFT} = 8000$	$N_{FFT} = 8000$					
		$\beta = 50\%$	$K_w = 10$	$\beta = 50\%$					
			$\gamma = 0.5 Hz/s$						

- Less weights were allocated for the first harmonic which fits the simulated example since it was the noisier
- Convergence to the IAS Map without any further continuity/cleaning

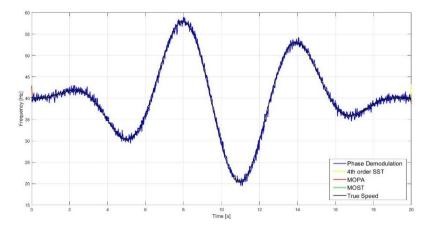


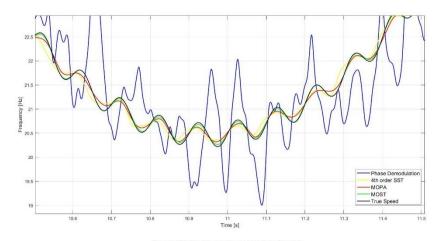


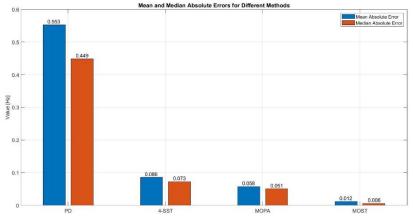


Results – Simulation

- Close convergence of MOST's trend to the actual speed with respect to other methods
- Outperformance of MOST after evaluating the mean and median absolute errors







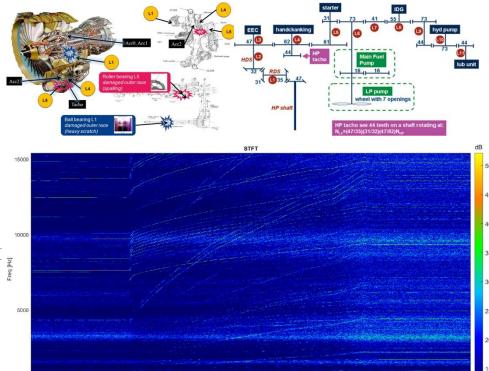
UNIVERSITÉ

INSTITUT NATIONAL DES SCIENCES APPLIDUÉES

SAFRAN

Results – Safran CFM56

- A whole set of kinematics is available to evaluate
- Choice of orders like IPD was made with respect to the resulting informative harmonics map



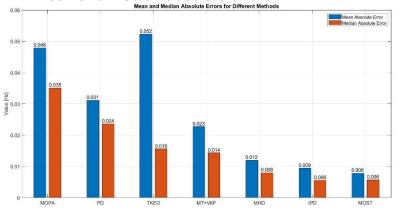
Time [s]

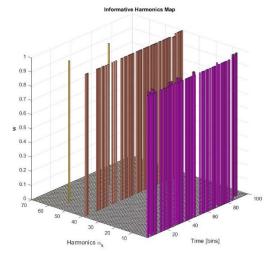
Table 2: Input Parameters for Different Methods							10
Method Name	PD	IPD	TKEO	MTVKF	MOPA	MOST	
	$\omega_{init} = 6960Hz$	$\omega_{init} = 6960Hz$	$\omega_{init} = 6960 Hz$	$\omega_{init} = 6960 Hz$	$\omega_{min} = 175 Hz$	$\omega_{min} = 175 Hz$	[Hz]
		Bw = 100Hz	Bw = 100Hz	$Bw_{max} = 50Hz$	$\omega_{max} = 230 Hz$	$\omega_{max} = 230 Hz$	req
	$N_w = 2^{14}$	$N_w = 2^{14}$	$N_w = 2^{14}$	$N_w = 2^{14}$	$\{\alpha\} =$	$\{\alpha\} =$	
Parameters		$\{H\} = \{1.342, 38, 75\}$			$\{1, 1.342,$	$\{1, 1.342,$	
					2, 2.684,	2, 2.684,	
					38, 58	38, 58	50
				$N_{FFT} = 2^{14}$	$N_w = 2^{14}$	$N_w = 2^{14}$	
				$N_{overlap} = 90\%$	$N_{FFT} = 2^{14}$	$N_{FFT} = 2^{14}$	
				$N_{p} = 1$	$N_{overlap} = 90\%$	$N_{overlap} = 90\%$	
				$N_m = 5$	$K_{w} = 20$	$\beta = 50\%$	
				$Bw_{VKF} = 4Hz$	$\gamma = 0.4 Hz/s$		
				$N_{VKF} = 2$			

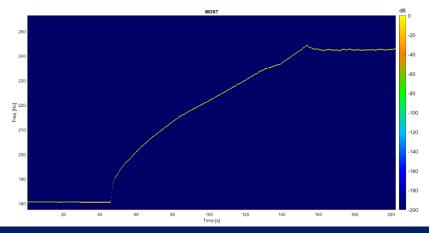


Results – Safran CFM56

- Weights distribution concentrated around orders 1.342 and 38
- Convergence to the IAS Map without any further continuity/cleaning
- Outperformance of MOST after evaluating the mean and median absolute errors









Results – Wind Turbine

- Highly complex wind turbine signal
- Many interferences between harmonics •

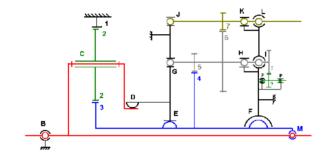


Table 3: Fundamental orders related to high-speed shaft 2500 Gear Pair Order Value	
Gear Pair Order Value	
2/3, 1/2 1.025459229	
4/5 5.3166666667	
6/7 29	
8/9 15.225	
10/11 6.619565217 1500	
I	and the second
Table 4: Input Parameters for Different Methods	
PD IPD TKEO MTVKF MOPA MOST	
$\omega_{init} = 53Hz \qquad \omega_{init} = 53Hz \qquad \omega_{init} = 53Hz \qquad \omega_{init} = 75Hz \qquad \omega_{min} = 15Hz \qquad \omega_{min} = 15Hz \qquad 1000$	and the second
$Bw = 8Hz \qquad Bw = 8Hz \qquad Bw = 8Hz \qquad Bw_{max} = 2Hz \qquad \omega_{max} = 35Hz \qquad \omega_{max} = 35Hz \qquad w_{max} = 3Hz \qquad w$	
$N_w = 50000 \qquad N_w = 50000 \qquad N_w = 50000 \qquad N_w = 5000 \qquad \{\alpha\} \qquad \{\alpha\}$	
$\{\alpha\} = \{2, 10.62\}$ $N_{FFT} = 10^4$ $N_w = 5000$ $N_w = 5000$	
$N_{overlap} = 95\%$ $N_{FFT} = 10^4$ $N_{FFT} = 10^4$ 500	
$N_p = 1$ $N_{overlap} = 95\%$ $N_{overlap} = 95\%$	
$N_m = 5$ $K_w = 20$ $\beta = 50\%$	
$Bw_{VKF}=4Hz$ $\gamma=0.4Hz/s$	
$N_{VKF} = 2$	CROSS STORES
50 100 150 200 250 300 350 Time[s]	400 450

Method Name

Parameters

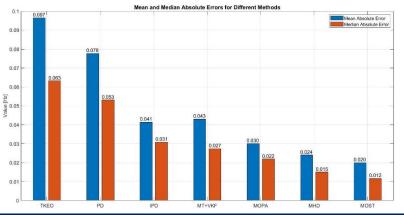


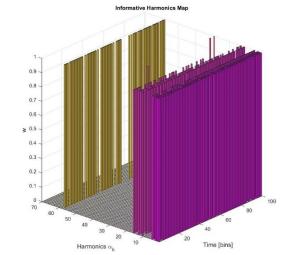
dB 50

500

Results – Wind Turbine

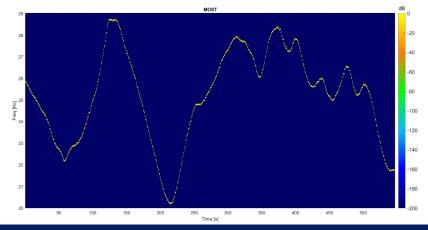
- Weights distribution concentrated around low orders and the 58th
- Convergence to the IAS Map without any further continuity/cleaning
- Outperformance of MOST after evaluating the mean and median absolute errors





IUT NATIONAL

SAFRAN



INIVERSITÉ

Conclusion

- Mechanical challenging task
 - Relevant speed information
 - Unknown harmonic state
- MOST
 - Normalized threshold
 - Multi PDFs
 - Informative Harmonics Map
- Convergence towards the most likely speed
 - Most orders highlighting same frequencies
 - Redundant harmonics from considered combinations







